



## **CUTIYOUR CARBON**

DITCH THE DITCH THE OCAL OF

WITH ECO-SCHOOLS

#### **Comparing Carbon Quiz**












or






Eating a plant-based diet for a week

One roast beef dinner





One roast beef dinner

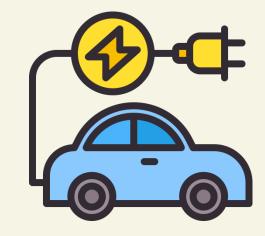
- Eating a plant-based diet for a week = 9.9kg CO2e
- One Roast Beef Dinner = 28kg
  CO2e

Unbelievably, the production of ingredients and cooking of one roast beef dinner can have almost 3x the carbon footprint as a week's worth of plant-based meals. The beef alone makes up over 26kg of the meals' entire footprint!



or

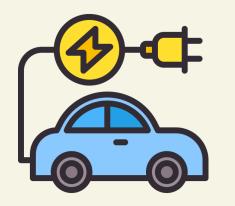




## Driving 1 mile in a petrol car

Charging an electric vehicle for 1 hour (at home)





Charging an electric vehicle for 1 hour (at home)


- Driving 1 mile in a petrol car = 216g CO2e
- Charging an electric vehicle for 1 hour (at home) = 1519g CO2e

Charging an electric vehicle for one hour may emit more CO2e on average, but a one-hour charge can add up to 30 miles of range to an electric vehicle, resulting in far fewer carbon emissions per mile!






or



1 laundry wash at 30°c

Wearing a pair of fast fashion jeans once





Wearing a pair of fast fashion jeans once

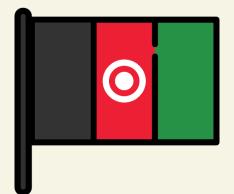
- 1 laundry wash at 30°c = **600g**
- Wearing a pair of fast fashion jeans once = 2500g

Fast fashion clothing has such a high carbon footprint because these items are often worn a lot fewer times than traditional fashion items. They're also often shipped by air, rather than sea, to keep up with fashion trends. Buying a pair of second-hand jeans can reduce emissions by 90%.









A return flight from London to New York The average yearly carbon footprint of someone living in Afghanistan





A return flight from London to New York

- A return flight from London to New York = 986 kg CO2e
- The average yearly carbon footprint of someone living in Afghanistan= 300 kg CO2e

This fact really highlights the unjustness of climate change as communities who have contributed the least to the problem will often suffer the most severe impacts.





## Our average yearly carbon footprint in 2012

Our average yearly carbon footprint in 2022





Our average yearly carbon footprint in 2012

- Our average yearly carbon footprint in 2012 = 7.6 tonnes CO2e
- Our average yearly carbon footprint in 2022 = **4.7 tonnes CO2e**

Great news - the average person in the UK has reduced their carbon footprint over the last few years, but we still have a long way to go! Our average carbon footprint peaked at 11.8 tonnes in the 1970s and it hasn't been as low as it currently is since the 1850s!



or





The average gamer, using a high-performance console, over one year.

Buying and reading one paperback novel, each week, for a year.





The average gamer, using a high-performance console, over one year.

• The average gamer, using a highperformance console, over one year.

• = 72kg CO2e

 Buying and reading one paperback novel, each week, for a year = 52kg CO2e

Manufacturing a paperback book generates approximately 1 kg of CO2e. But using a game console across the year beats this with a whopping 72kg!



# CUT YOUR CARBON





EcoSchoolsEngland @ecoschools

 $(\mathbf{f})$ 

@ecoschools\_england

www.eco-schools.org.uk

#### Sources:

Click the icons for the source links



